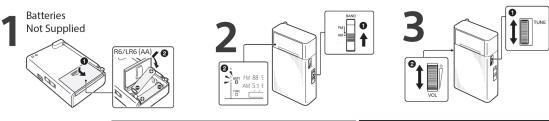
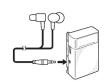
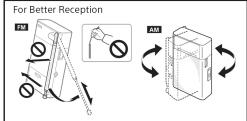
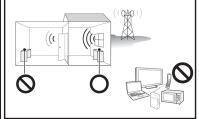
Operating Instructions











#### WARNING

Do not install the appliance in a confined space, such as a bookcase or built-in cabinet.

Do not expose the appliance to naked flame sources (for example, lighted candles).

The nameplate and important information concerning safety are located on the bottom exterior.

Batteries or batteries installed apparatus shall not be exposed to excessive heat such as sunshine, fire or the like.

#### Notice for the customers in the USA

The following FCC statement applies only to the version of this model manufactured for sale in the U.S.A. Other versions may not comply with FCC technical regulations.

#### NOTE:

For United States customers. Not applicable in Canada, including in the province of Quebec. This device complies with part 15 of the FCC Rules. Operation is subject to the condition that this device does not cause harmful interference.

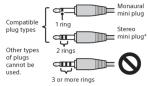
#### CAUTION

You are cautioned that any changes or modifications not expressly approved in this manual could void your authority to operate this equipment.

## **Precautions**

- Operate the unit only on 3 V DC with two R6/ LR6 (size AA) batteries.
- Avoid exposure to temperature extremes, direct sunlight, moisture, sand, dust or mechanical shock. Never leave in a car parked under the sun.
- Should anything fall into the unit, remove the batteries, and have the unit checked by qualified personnel before operating it any further.
- Since a strong magnet is used for the speaker, keep personal credit cards using magnetic coding or spring-wound watches away from the unit to prevent possible damage from the magnet.
- When the casing becomes soiled, clean it with a soft dry cloth moistened with mild detergent solution.
- Never use abrasive cleansers or chemical solvents, as they may deform the casing.
- Make sure not to splash water on the unit.
   This unit is not waterproof.

- Listening with this unit at high volume may affect your hearing. For traffic safety, do not use this unit while driving or cycling.
- Under certain circumstances, especially when the air is very dry, it is not uncommon to experience a discharge of static electricity, or shock, when your body comes in contact with another object, in this case the ear buds touching your ear(s). The energy from this natural discharge is extremely small and is not emitted by your product but rather a natural environmental occurrence.
- Depending on the strength of radio signals, the TUNE (tuning) indicator may not light up even if a broadcast is being received.
   Furthermore, the indicator may light up incorrectly due to extraneous noise even when a broadcast is not being received. Use the TUNE indicator as a reference.
- When connecting headphones (not supplied) to the unit, use headphones with a stereo (3-pole) or monaural (2-pole) mini plug.
   Sound may not be heard when using other types of plugs.



\* When connecting stereo headphones, you will hear monaural sound in both ears.

### When to replace the batteries

Replace all batteries with new ones when the BATT (battery) indicator becomes dim or the sound becomes weak.

## Notes on batteries

- Do not mix an old battery with a new one or mix different type of batteries.
- When you are not going to use the unit for a long time, remove the batteries to avoid damage from battery leakage and corrosion.
- Check if the batteries are inserted in the correct orientation (⊕ and ⊕) when the radio does not turn on after battery replacement.
- Batteries have a recommended use-by date for proper use. When using expired batteries, battery life will be extremely short. Check the use-by date on the batteries and if they are expired, replace them with new ones.

Printed in Mexico opn:4-573-992-12(2) sc:19.03.2019. 1P/ shmdl:ICFP26 / elbrd:i.a.



## If the battery compartment cover comes off



Insert the right hook tab of the lid into the right hole, then put the left hook tab on the edge of the opening and slide it slowly until it fits into the left hole.

If you have any questions or problems concerning your unit, please consult a service center.

# **Specifications**

Frequency range: FM: 87.5 MHz – 108 MHz/

AM: 530 kHz - 1,710 kHz

**Intermediate frequency:** FM: 10.7 MHz/AM:

455 kHz

**Speaker:** Approx. 5.7 cm (2  $^{1}/_{4}$  inches) dia. 8  $\Omega$ 

Output: () (headphones) jack (ø3.5 mm

(5/<sub>32</sub> inches) mini jack)

Power output: 100 mW (at 10 % harmonic

distortion)

Power requirements: 3 V DC, two R6/LR6

(size AA) batteries

Battery life\*: Approx. 100 hours (FM reception)/

Approx. 110 hours (AM reception)

\* When listening through the speaker on alkaline batteries manufactured by Sony (LR6SG). The actual battery life varies significantly depending on battery type (such as rechargeable batteries), usage and circumstances.

**Dimensions (W/H/D):** Approx. 69.5 mm  $\times$  119 mm  $\times$  38 mm (2  $^{3}$ /<sub>4</sub> inches  $\times$  4  $^{3}$ /<sub>4</sub> inches  $\times$  1  $^{1}$ /<sub>2</sub> inches) (incl. projecting parts)

Mass: Approx. 190 g (6 3/4 oz) (incl. batteries)

\* Headphones are not included.

Design and specifications are subject to change without notice.

### REFURBISHED PRODUCT LIMITED THIRTY DAY WARRANTY

The **Refurbished Product Service Center** offers the following WARRANTY to the ORIGINAL purchaser of a product which we have refurbished.

This product that has been refurbished is warranted against any electronic or mechanical defects for a period of THIRTY DAYS from the date of the original purchase by the consumer. Since this unit was sold as a refurbished item, the warranty does not apply to any cosmetic appearance items such as scratches. Should a defect occur, the *Refurbished Product Service Center* will repair or, at its option, replace defective unit/parts with new or rebuilt materials without charge for either parts or labor. Replacement unit/parts will be warranted for the remaining portion of the original warranty period.

This warranty does not cover installation or damage from accident, misuse, abuse, improper wiring, incorrect voltage, operating the unit against the instructions in the owner's manual or any product which has been opened, altered, or tampered with.

This warranty does not cover costs for removal and or installation of the unit for repair. Under no circumstances shall the service center be liable for any special, incidental or consequential damages or for any other expenses incurred by reason of use or sale of this product. This warranty is in lieu of any other warranties expressed or implied warranty of merchantability of fitness for particular use or otherwise.

This warranty gives the consumer specific legal rights and they may also have other rights which vary from State to State. Some States do not follow the exclusion or limitation of incidental or consequential damages, hence the above exclusion and limitations may not apply.

# WARRANTY REPAIR INFORMATION

If you need service on your unit during the 30 day warranty period; please go to www.ConsumerServiceRefurbish.com or call the Refurbished Product Service Center at 562-946-3531 to obtain the required claim number. Once you obtain your claim number, pack the unit properly (the original carton is ideal for this purpose) along with a copy of your purchase receipt. Send the unit freight prepaid and insured to:

# Refurbished Product Service Center,

### Att: Customer Service Department 13225 Marguardt Avenue Santa Fe Springs, CA 90670

Your unit will be promptly exchanged and returned to you.

We will refuse to accept delivery of the returned unit unless the assigned claim number appears on the outside of the shipping carton.

### **Owner's Information**

(Keep for your permanent records)

INAIVIE		
ADDRESS:		
CITY:	_SIAIE:	_ ZIP CODE:
PHONE:	_ E-MAIL:	
MODEL	OFDIAL NO	
MODEL:	_ SERIAL NO.:	